



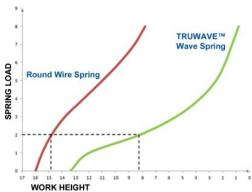


ROTOR CLIPS

Designed for Quality

## Save Space with TRUWAVE Flat Wire Wave Springs.

TruWave flat wire wave springs help to save up to 50% of axial space in your application when compared to conventional coil springs. The result is more compact applications in which unnecessary space and therefore excess material of neighboring components can be reduced to a minimum. The flat wire effectively reduces the solid height of the wave spring so that with the same amount of turns one can visibly reduce the work height without compromising the load or spring deflection. Another advantage is that one can increase the number of turns of the spring design in order to decrease the deflection per turn when the wave spring is compressed. Thus, the spring rate is reduced proportionally to the number of turns and a flat linear characteristic can be generated.



## **Space Savings**

- Reduced work height
- Up to 50% of axial space savings compared to conventional coil springs

### Quality

 Certified to IATF 16949, ISO 9001, AS9100, ISO 14001



Conventional Wave Spring Coil Spring

#### Flexible Flat Wire Production

- In-house flat wire production for various dimensions
- Special grades available

## **Short Delivery Times**

- Standard springs in stock
- · No delivery time for special tooling

## **Technical Support**

- · Computer aided spring calculations
- Installation solutions

## **Custom Spring Design**

· No tooling costs

## **Spring Characteristics**

 Precise specification of the spring load at individual work heights

Despite an extensive standard program in tempered spring steel and stainless steel with different dimensions and spring characteristics, some applications are not served with a standard stock flat wire wave spring. In these instances Rotor Clip offers to produce a special spring according to customer specifications. Rotor Clip's production process does not require special tooling for nonstandard specifications so that the production of a custom spring is equal to that of standard parts.

Contact Rotor Clip's engineers to get help choosing the right flat wire wave spring for your application. Rotor Clip's engineers are able to explain to you, using a special calculation procedure, the suitability of a standard spring for your application or if needed the characteristics of a custom designed spring.



# TRUSVAVE° www.rotorclip.com 1.732.469.7333 • sales@rotorclip.com

## **Wave Spring Types**

**Single Turn Wave Springs** 



- · Gap and overlap designs.
- Offered in a number of waves and material thicknesses.
- Designed for wide range of bore and shaft diameters.

#### Ideal for:

- · Narrow radial wall dimensions.
- Light duty applications.
- Moderate thrust loads.
- Low clearance applications.
- Ball or roller bearing applications.



Patented Surface Friendly Flat-End Wave Spring.

## **Multi Turn Wave Springs**





Shim-End

- · Compact in Size.
- Occupy 1/3 to 1/2 the axial space.
- Wide variety of loads, deflections, and diameters.

#### Ideal for:

- · Medium & heavy duty applications.
- High thrust load capacity.
- Light & medium bearing series: Double row, tapered bearing depending on the ring version.



#### **MST** - Single-Turn, Metric.

Ideal for short deflection applications with low to medium forces. Offered in a number of waves and material thicknesses. Designed for a wide range of bore and rod diameters. Specified for several standard bearing diameters.



### **NST**- Single-Turn, Narrow, Inch.

Ideal for short deflection applications where radial space is limited.



#### SST - Single-Turn, Inch.

Ideal for short deflection applications with low to medium forces. Offered in a number of waves and material thicknesses. Designed for a wide range of bore and rod diameters.



## WSL,WSM,WSR - Multi-Turn, Inch. MWL,MWM,MWR - Multi-Turn, Metric.

Used for low force applications with large deflections: More turns equals less force. Utilizes nearly half the space as helical compression springs while producing the same force.

## **Material**

Each application offers different operating conditions for a flat wire wave spring. Choosing the right material depends on operating temperature, contact with corrosive environments and the required number of load cycles. Rotor Clip's engineers will help you find the right material for your application. An overview of the materials used by Rotor Clip for flat wire wave springs can be found here:

## **Standard Material Grades**

## SAE 1070-1090 Carbon Steel (1.1231 - 1.1273)

- This pre-hardened material is the standard material for wave springs.
- Less expensive option to Stainless Steel.

## 17-7 Stainless Steel (1.4568 - X7CrNiAl17-7)

- Used for high stress and fatigue applications.
- Can withstand much higher temperatures than SAE 1070-1090 and not lose its spring qualities.
- Higher corrosion resistance than SAE 1070-1090.

## **Special Material Grades**

- AISI 302 Stainless (DIN Material No.: 1.4319)
- AISI 316 Stainless (DIN Material No.: 1.4401)
- A286 (DIN Material No.: 1.4980)
- Inconel X-750 (DIN Material No.: 2.4669)
- Elgiloy (DIN Material No.: 2.4711)
- Hastellov C276 (DIN Material No.: 2.4819)
- Beryllium-Copper (DIN Material No.: 2.1247)
- Phosphor-Bronze (DIN Material No.: 2.1030)

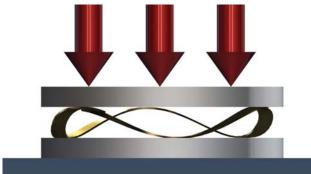
## **Packaging**

Rotor Clip supplies Wave Springs in various commercially available packaging options. On demand, Rotor Clip packages Wave Springs to your specific requirements.



## **Wave Spring Selection**

Rotor Clip offers a wide range of standard metric and inch size flat wire wave springs with one or multiple turns. Depending on the requirements of each customer's application, we determine if there is a suitable spring available from our standard program or if a custom spring design is necessary. Using the following selection criteria one can easily determine which spring type is best meets the application requirements.







PILOTED BY BORE

PILOTED BY SHAFT

#### SPRING LOAD AT WORK HEIGHT

By compressing a flat wire wave spring in an axial direction a preload is generated. The axial installation space in an application determines how far the spring is compressed. Here very exact preloads can be specified for this fixed or variable installation space. In variable installation spaces one has to consider if it is a quasi-static application with axial endplay take-up or a dynamic application with a specific number of cycles so that a sufficient lifetime can be achieved.

#### **DIAMETER & PILOTING**

TruWave wave springs are always wound from a continuous flat wire. Designs with multiple turns have no welded or glued connection points. Therefore the spring must be piloted by either a shaft or a bore. This is the only way to safely avoid that individual turns are not skipped. This should be considered when specifying the spring diameter. In addition to an accurate specification of the piloting without radial contact with the shaft or bore wall, a slight grip on the shaft or in the bore can be generated and used as an advantage during the assembly process.

#### **ONLINE CUSTOM WAVE SPRING CALCULATOR**

The custom wave spring calculator allows the input of basic spring/application parameters and returns either a reference drawing to submit for quotation or an error message if the spring is not feasible. Design engineers should know right away if their design or application needs to be adjusted, allowing them to fine tune a nearly-finished product with Technical Sales.

The calculator can be found online: www.rotorclip.com/wsc







## TRUSWAVE www.rotorclip.com

41.732.469.7333 • sales@rotorclip.com


## **Wave Spring Applications**



**Quick Connector** 



Bearing Preload



Mechanical Seal



Spring Cushioned Shoe




Car Mirror



Flash Light Application



Lens



Intake Pump



Fishing Reel



Fuel Filter




Rolling Door




Plug-In Connector




Downhole Tool




Bearing Preload



Ultrasonic Motor



**Clutch Application** 



Steering Motor Preload



## TRUSVAVE° www.rotorclip.com +1.732.469.7333 · sales@rotorclip.com

## Quote Form For TRUWAVE Wave Springs

As soon as a standard catalogue item cannot be considered for your application, Rotor Clip can offer custom designed wave springs without expensive tooling costs and with regards to your specification criteria. Please fill out this form and send it to the Rotor Clip engineering department (Fax: +1-732-805-6474, E-Mail: tech@rotorclip.com) which will check a feasible wave spring design with regards to your specifications.

CONTACT INFORMATION									
Name:			Date:						
Company:			Department:						
Street:			City:						
Postal Code / ZIP:		Country:							
Phone:	Fax:		Email:						
Radial Guide / Pilot									
A multi turn flat wire wave spring has to be guided/piloted radially in order to avoid skipping of the turns.  Please indicate a radial guide:									
Bore Diameter:	☐ [inch]	Shaft Diameter	:	□[mm] □[inch]					
□ Pilots and Operates in Bore Diameter □ Pilots Over and Clears Shaft Diameter □ Clings in Bore Diameter* □ Clings on Shaft Diameter  *For Single Turn Wave Springs only									
Load Specifications									
Please define the load(s) required at $\varphi$	given work height(s).	Values in: $\square$ [N	l] and [mm] o	or □[lbs] and [inch]					
Static Application			Dynamic Application/ Endplay Take-up						
			-						
		Load 1 (Mir	at	1. Work Height					
		Load I (IVIII	i. / iviax.)	i. work neight					
at									
Load (Min. / Max.) Work He	eight	Load 2 (Mir	at	2. Work Height					
		Load 2 (Will	1. / IVIAX.)	2. Work Height					
Free Height:									
		_							
Cycle Life									
Please specify the required cycle life:									
☐ Static Application	☐ 10 <sup>5</sup> Cycles		□>	10 <sup>6</sup> Cycles					
$\Box$ < 10 <sup>4</sup> Cycles	☐ 10 <sup>6</sup> Cycles		_ ·	,					
□ < 10 · Cycles	□ 10° Cycles								
Operating Conditions									
Please define under which conditions the wave spring is expected to operate:									
Max. Temperature: °C / °F									
The spring will be in contact with:									
T									



## **Quote Form For TRUWAVE** Wave Springs

Туре									
One turn with gap	One turn with patented surface-friendly flat ends	One turn with overlapping ends	Multiple turns with plain ends	Multiple turns with parallel ends	Multiple nested turns				
Material (Standard)									
☐ Carbon Spring Steel (SAE 1070 – 1090) ☐ 17-7PH Condition CH900 Stainless (DIN Material No.: 1.4568)									
Special Grades									
□ AISI 302 Stainless (DIN Material No.: 1.4319)       □ Elgiloy (DIN Material No.: 2.4711)         □ AISI 316 Stainless (DIN Material No.: 1.4401)       □ Hastelloy C276 (DIN Material No.: 2.4819)         □ A286 (DIN Material No.: 1.4980)       □ Beryllium-Copper (DIN Material No.: 2.1247)         □ Inconel X-750 (DIN Material No.: 2.4669)       □ Phosphor-Bronze (DIN Material No.: 2.1030)									
Finish									
What is the finish requirement of your application:									
☐ Oiled (Standard with Carbon Spring Steel) ☐ Vibrator			ory Finishing						
$\hfill \Box$ Degreased & Ultrasonic-Cleaned (Stainless Steel)		eel) 🗌 Black Oxide		with µm abrasion rate					
☐ Passivation		Deburred		Other:					
Malaura Balli Ti									
Volume     Delivery Time       Prototype Volume:     Prototype:									
Series Volume: Series:									
Description of Application / Sketch									